

Oshtemo Township Police Report

May 2018

- 1. Oshtemo Township Trends and Analysis
- 2. Oshtemo Statistics Break Down
- 3. Calls for Service Statistics and Charts
- 4. Calls for Service with Comparable Townships
- 5. Oshtemo UCR Monthly Report / YTD Report



Oshtemo Township Trends and Analysis

May saw Calls for Service in Oshtemo Township reported at **1970.** The Adjusted Calls for Service number was **1565.** This number is achieved when the calls for service complaints are subtracted by the pro-active calls for service of directed patrols, public relations and Fire and Rescue calls during this time period.

Assaults were reported at **29** for May. There was **2** Robberies reported. There were **3** Child Abuse case reported. The number of Sex Offense cases reported was reported at **1**.

Retail Frauds were reported at **64** for the month of May. Larcenies were reported at **27**. Home Invasions were reported at **9**.

Non-Criminal Calls were reported at 740 for the month of May.

Miscellaneous Criminal Calls and Frauds were reported at **88** for the month of May.

Vehicle Crashes were reported at 70 for the month of May.

Traffic Summary: Total Traffic stops were 393 for the month of May.

Citations issued: Citations issued for the month of May was 405.

Detective Bureau Trends

Detectives reported in May they are still having citizens having vehicles broken into throughout the county with personal property being stolen.

Citizens are still reminded to be vigilant of their property and lock all vehicles left outside secured building or garages. Residents are reminded to never leave purses, wallets, cell phones, brief cases or any other property of value in their vehicles. These items should be either placed in the trunk or taken inside their residence.

Officers continue to take reports of fake businesses calling residents attempting to get payment for fixing either computers through the internet or other payments for fake purchases. These fraud attempts to get citizens to pay for fake services through purchasing ITune cards or other gift cards instead of actual money or a credit card. If this type of fraud is suspected please contact law enforcement immediately to report the incident.

Community Policing Officer

Lieutenant Troy Faulk, Lieutenant Michelle Greenlee and Deputy Dave Rowe continue to teach classes on Active Assailant Awareness Training for citizens in Kalamazoo County and Oshtemo Township. These classes focus on preparing your personal awareness and responses in the event you encounter an active shooter event. If you are interested in having this presentation given to your organization please call 269-216-5256.

May calls related to community policing and proactive patrolling

Directed Patrols 123

Public Relations 57

May Kalamazoo County Support Group reports:

Requests for FOIA Reports 38

Purchase License and Guns registered in Oshtemo 187

Oshtemo Statistics Break Down

Statistics are retrieved from KCSO Statistics compiled by the Operations Division at KCSO

The complaints break down into 7 categories of Calls for Service. All calls are taken from the complaints final disposition.

- 1. Violent Crimes
- 2. Property Crimes
- 3. Non Criminal
- 4. Misc. Crimes
- 5. Vehicle Crashes
- 6. Traffic Related
- 7. Fire and Rescue

*Each category has several main nature categories and the remainder of the complaints which don't fall into one of these categories are placed into all others.

1. Violent Crimes

- a. Murder
- b. Assaults (Assault and Batteries, Domestic Assaults, Felonious Assaults, Fights)
- c. Rape (All Criminal Sexual Conduct cases and Indecent Exposure cases)
- d. Robbery
- e. Child Abuse (Includes Child Protective Service referrals)
- f. All other violent crimes including Violation of Controlled Substance Act and Resisting and Obstructing an Officer.

2. Property Crimes

- a. Breaking & Entering (Non Dwelling)
- b. Home Invasions (Residential Dwellings)
- c. Retail Frauds
- d. Larcenies (Includes Larceny from Vehicle)
- e. Unlawful Driving Away of a Automobile

d. All Other Property Crimes related including Malicious Destruction of Property calls

3. Non Criminal Complaints

- a. Alarms (Includes False Alarms and Fire Alarms)
- b. Noise Complaints
- c. Suspicious Occurrence
- d. All other crimes which don't fit into other categories

4. Miscellaneous Criminal Complaints

- a. Frauds, Embezzlement
- b. Other

5. Vehicle Crashes

- a. Fatal
- b. Personal Injury Crashes
- c. Property Damage Crashes
- d. Hit and Run Crashes
- e. Private Property Crashes
- f. Private Property Injury Crashes

All Other Crashes

6. Traffic Related

a. Traffic Stops (Traffic Stops are only traffic stops made by KCSO Officers)

Contracted Deputies:

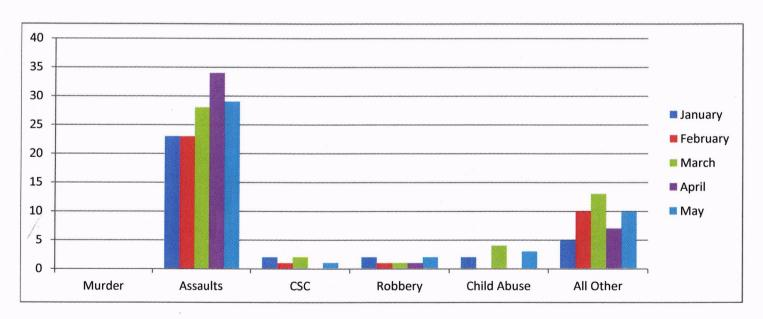
General County Deputies:

Citations issued: (This includes all traffic crash and traffic stop citations)

- b. Drunk Driving (OWI)
- c. Suspended License (DWLS)
- d. Reckless Driving
- e. All other traffic related CFS's including wire down, vehicle inspection, directed patrols, tree down, parking, traffic hazards, etc.)
- 7. **Fire and Rescue** (The only two categories which go into this are Fire and Rescue CFS)

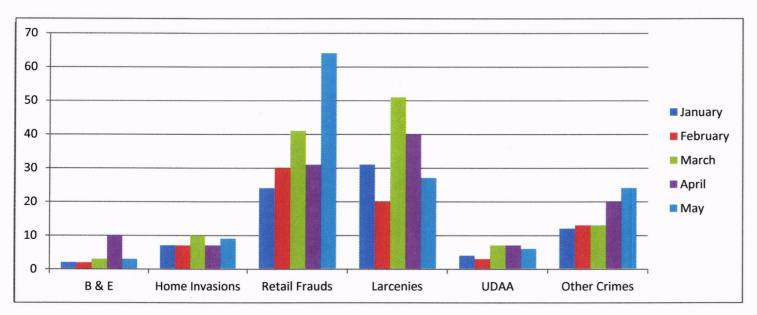
Violent Crimes

	January	February	March	April	May	YTD
Murder	0	0	0	0	0	0
Assaults	23	23	28	34	29	137
CSC	2	1	2	0	1	6
Robbery	2	1	1	1	2	7
Child Abuse	2	0	4	0	3	9
All Other	5	10	13	7	10	45
					Total	204



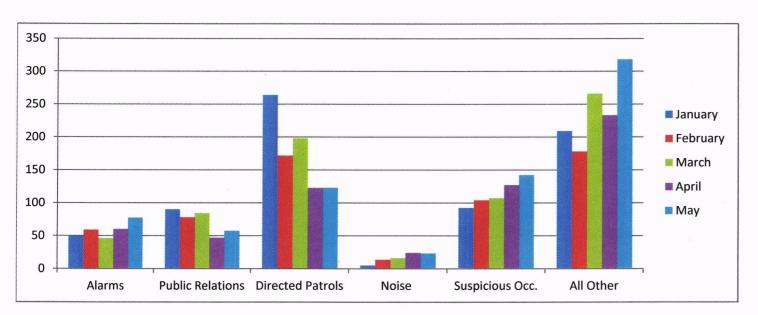
Property Crimes

	January	February	March	April	May	YTD
B & E	2	2	3	10	3	20
Home Invasions	7	7	10	7	9	40
Retail Frauds	24	30	41	31	64	190
Larcenies	31	20	51	40	27	169
UDAA	4	3	7	7	6	27
Other Crimes	12	13	13	20	24	82
					Total	530



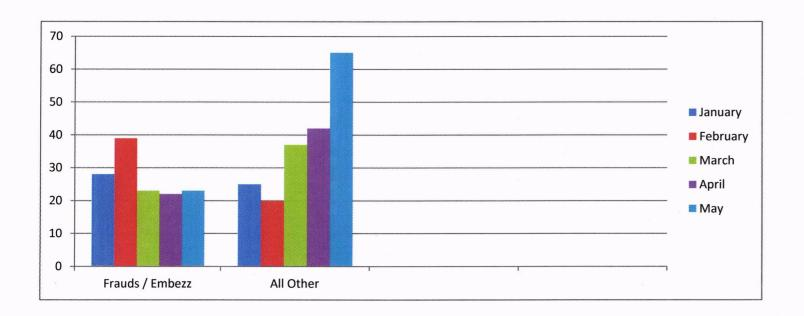
Non Criminal

	January	February	March	April	May	YTD
Alarms	50	59	46	60	77	292
Public Relations	90	78	84	47	57	356
Directed Patrols	264	172	198	123	123	880
Noise	5	14	16	24	23	81
Suspicious Occ.	92	104	107	127	142	572
All Other	209	178	266	233	318	1204
					Total	3385



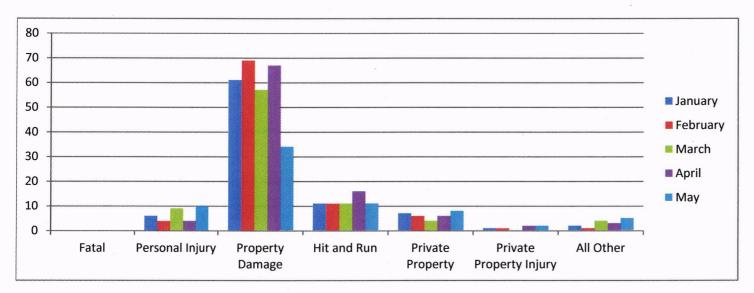
Miscellaneous Criminal Calls

	January	February	March	April	May	YTD
Frauds / Embezz	28	39	23	22	23	135
All Other	25	20	37	42	65	189
					Total	324

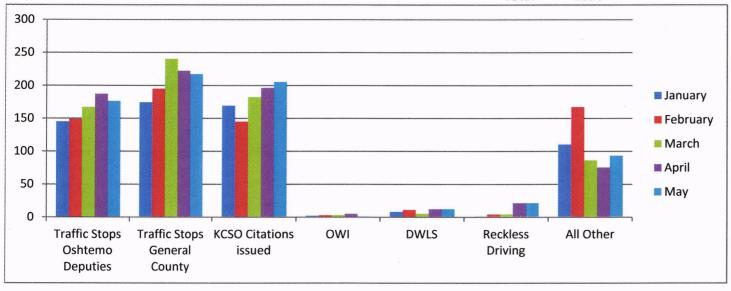


Vehicle Crashes

	January	February	March	April	May	YTD
Fatal	0	0	0	0	0	0
Personal Injury	6	4	9	4	10	33
Property Damage	61	69	57	67	34	294
Hit and Run	11	11	11	16	11	60
Private Property	7	6	4	6	8	31
Private Property Injury	1	1	0	2	2	6
All Other	2	1	4	3	5	12
					Total	436



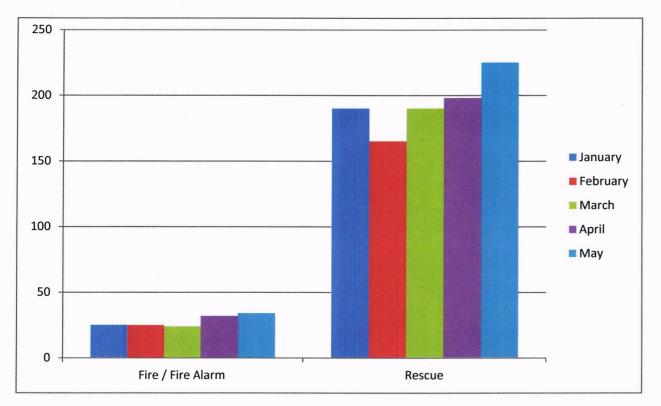
	January	February	March	April	May	YTD
Traffic Stops Oshtemo Deputies	145	149	167	187	176	723
Traffic Stops General County	174	195	240	222	217	831
KCSO Citations issued	169	145	182	196	205	692
OWI	2	3	3	5	1	14
DWLS	8	11	5	12	12	48
Reckless Driving	1	4	4	21	21	51
All Other	110	167	86	75	93	531
					Total	2890



Fire and Rescue

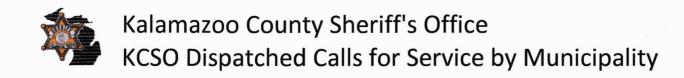
Traffic Summary

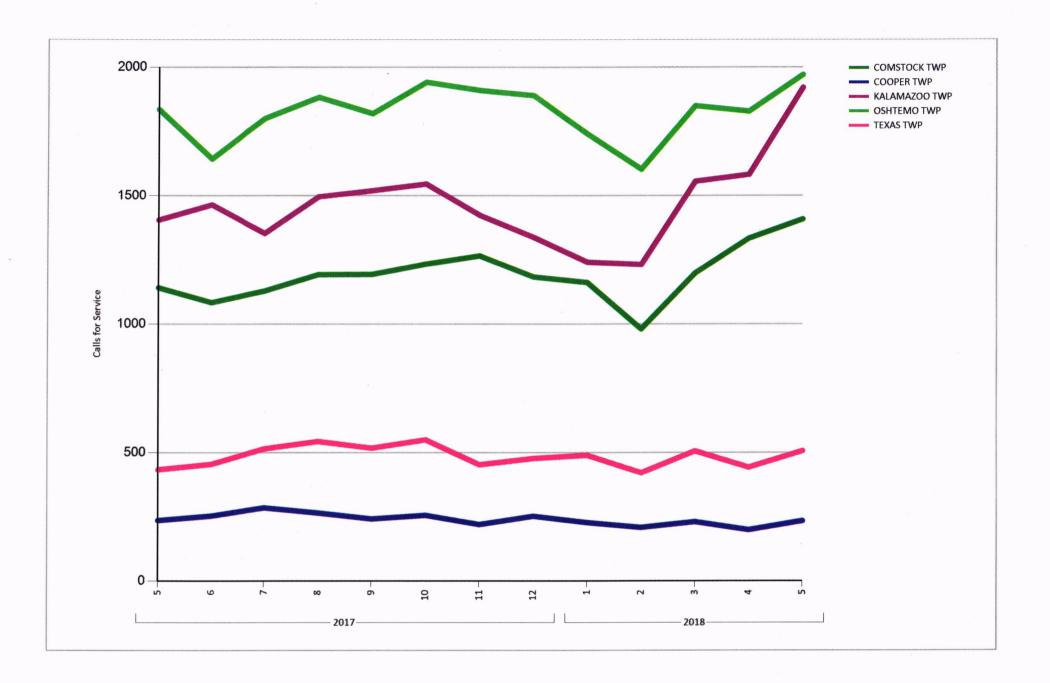
	January	February	March	April	May	YTD
Fire / Fire Alarm	25	25	24	32	34	140
Rescue	190	165	190	198	225	968
					Total	1108



Note 1: Fire response is primary on Fire and Rescue calls: Police response is secondary if utilized.

Note 2: Please refer to the Oshtemo Fire Department reports for total fire calls and response which include all fire responses to personal injury and property damage accidents.





KCSO Township UCR Report

Data covering Oshtemo twp from 5/1/2018 to 5/31/2018

Warning - Incident address data attached even when hidden. Use caution when exporting to Excel.

UCR Category	UCR Code	Statute	Description	Incident ID	Address	Total
Part 1a - Violent Crime	Total					6
Part 1b - Property Crime	Total		The state of the s			100
Part 2 Crime	Total					91
Total						197

KCSO Township UCR Report

Data covering Oshtemo twp from 1/1/2018 to 5/31/2018

Warning - Incident address data attached even when hidden. Use caution when exporting to Excel.

UCR Category	UCR Code	Statute	Description	Incident ID	Address	Total
Part 1a - Violent Crime	Total	1000000				30
Part 1b - Property Crime	Total					409
Part 2 Crime	Total					443
Total						882