

Kalamazoo County Sheriff's Office

1500 Lamont Avenue Kalamazoo, Michigan 49048

Oshtemo Police Report

2017 Year End

- 1. Oshtemo Township Trends and Analysis
- 2. Oshtemo Statistics Break Down
- 3. Calls for Service Statistics and Charts
- 4. Calls for Service with Comparable Townships
- 5. Oshtemo UCR Monthly Report / YTD Report
- 6. Kalamazoo County Townships CFS
- 7. Oshtemo Adjusted CFS 2010 2017



Oshtemo Township Trends and Analysis

2017 Year End

2017 saw Calls for Service in Oshtemo Township reported at **21485**, up from **16627** which was reported in 2016. The Adjusted Calls for Service number was **10506.** This number is achieved when the calls for service complaints are subtracted by the pro-active calls for service of directed patrols, public relations and fire and rescue calls during this time period. This was an increase of **9%** from 2016.

Assaults were reported at **344** for 2017. There were **28** Robberies reported. There were 11 Child Abuse cases reported. The number of Sex Offense cases reported was **35**.

Retail Frauds were reported at **489** for the year. Larcenies were reported at **296**. Home Invasions reported in 2017 were **91**.

Non-Criminal Calls were reported at **7737** for 2017.

Miscellaneous Criminal Calls and Frauds were reported at 731 for 2017.

Vehicle Crashes were reported at 1131 for 2017.

Traffic Summary: Total Traffic stops made by KCO Deputies were recorded at 5116 for 2017.

Citations issued: 2631 citations were issued by KCSO Deputies in 2017.

Community policing and proactive patrolling calls for 2017

Directed Patrols 2145

Public Relations 920

Kalamazoo County Support Group reports for 2017:

Requests for FOIA Reports	307
Purchase License and Guns registered in Oshtemo	2266
Sex Offender Registrations in Oshtemo Twp	43

Oshtemo Statistics Break Down

Statistics are retrieved from KCSO Statistics compiled by the Operations Division at KCSO

The complaints break down into 7 categories of Calls for Service. All calls are taken from the complaints final disposition.

- 1. Violent Crimes
- 2. Property Crimes
- 3. Non Criminal
- 4. Misc. Crimes
- 5. Vehicle Crashes
- 6. Traffic Related
- 7. Fire and Rescue

*Each category has several main nature categories and the remainder of the complaints which don't fall into one of these categories are placed into all others.

1. Violent Crimes

- a. Murder
- b. Assaults (Assault and Batteries, Domestic Assaults, Felonious Assaults, Fights)
- c. Rape (All Criminal Sexual Conduct cases and Indecent Exposure cases)
- d. Robbery
- e. Child Abuse (Includes Child Protective Service referrals)
- f. All other violent crimes including Violation of Controlled Substance Act and Resisting and Obstructing an Officer.

2. Property Crimes

- a. Breaking & Entering (Non Dwelling)
- b. Home Invasions (Residential Dwellings)
- c. Retail Frauds
- d. Larcenies (Includes Larceny from Vehicle)
- e. Unlawful Driving Away of a Automobile

d. All Other Property Crimes related including Malicious Destruction of Property calls

3. Non Criminal Complaints

- a. Alarms (Includes False Alarms and Fire Alarms)
- b. Noise Complaints
- c. Suspicious Occurrence
- d. All other crimes which don't fit into other categories

4. Miscellaneous Criminal Complaints

- a. Frauds, Embezzlement
- b. Other

5. Vehicle Crashes

- a. Fatal
- b. Personal Injury Crashes
- c. Property Damage Crashes
- d. Hit and Run Crashes
- e. Private Property Crashes
- f. Private Property Injury Crashes

All Other Crashes

6. Traffic Related

a. Traffic Stops (Traffic Stops are only traffic stops made by KCSO Officers)

Contracted Deputies:

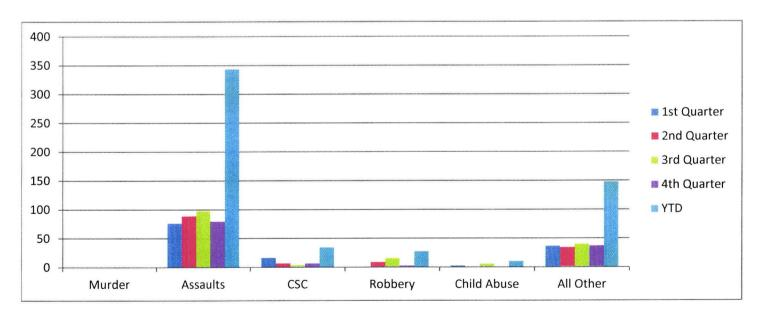
General County Deputies:

Citations issued: (This includes all traffic crash and traffic stop citations)

- b. Drunk Driving (OWI)
- c. Suspended License (DWLS)
- d. Reckless Driving
- e. All other traffic related CFS's including wire down, vehicle inspection, directed patrols, tree down, parking, traffic hazards, etc.)
- **7. Fire and Rescue** (The only two categories which go into this are Fire and Rescue CFS)

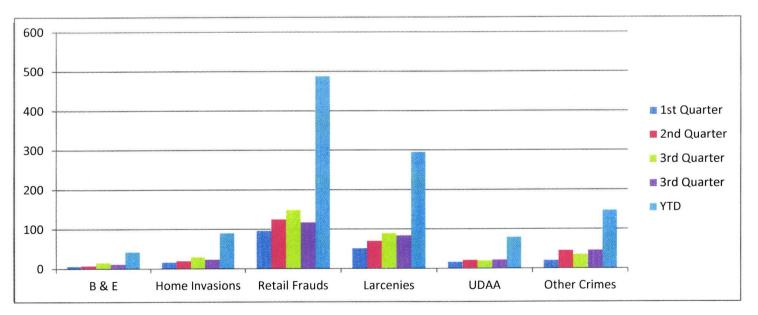
Violent Crimes

	1st Quarter	2nd Quarter	3rd Quarter	4th Quarter	YTD
Murder	0	0	0	0	0
Assaults	77	89	98	80	344
CSC	17	7	4	7	35
Robbery	0	9	16	3	28
Child Abuse	3	1	6	1	11
All Other	37	34	40	37	148
				Total	566



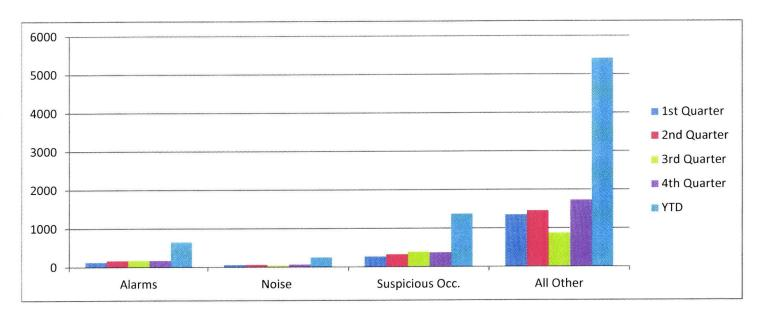
Property Crimes

	1st Quarter	2nd Quarter	3rd Quarter	3rd Quarter	YTD
B & E	7	8	16	12	43
Home Invasions	17	20	30	24	91
Retail Frauds	97	125	149	118	489
Larcenies	52	70	90	84	296
UDAA	17	21	20	22	80
Other Crimes	21	45	36	46	148
				Total	1147



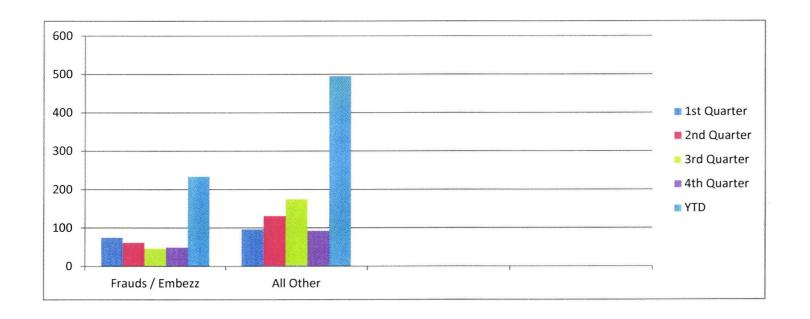
Non Criminal

	1st Quarter	2nd Quarter	3rd Quarter	4th Quarter	YTD
Alarms	136	171	179	181	667
Noise	73	69	46	76	264
Suspicious Occ.	279	329	398	378	1384
All Other	1356	1455	880	1731	5422
				Total	7737



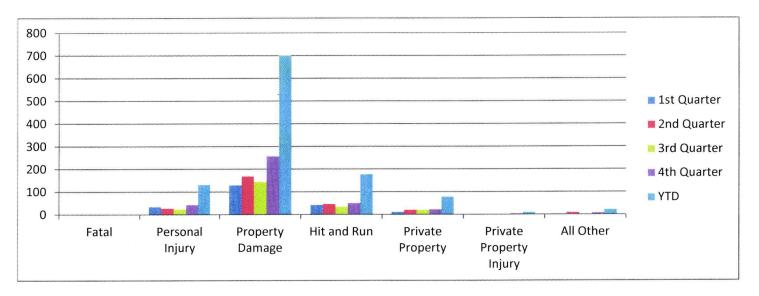
Miscellaneous Criminal Calls

	1st Quarter	2nd Quarter	3rd Quarter	4th Quarter	YTD
Frauds / Embezz	76	62	47	50	235
All Other	97	131	175	93	496
				Total	731



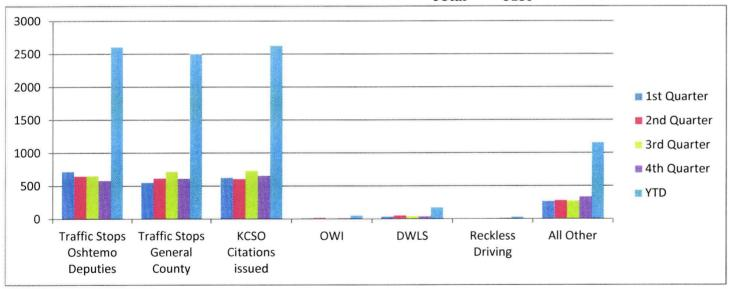
Vehicle Crashes

	1st Quarter	2nd Quarter	3rd Quarter	4th Quarter	YTD
Fatal	1	1	0	0	2
Personal Injury	36	28	25	44	133
Property Damage	131	169	145	258	703
Hit and Run	44	47	36	52	179
Private Property	13	21	22	24	80
Private Property Injury	2	2	2	5	11
All Other	3	9	3	8	23
				Total	1131



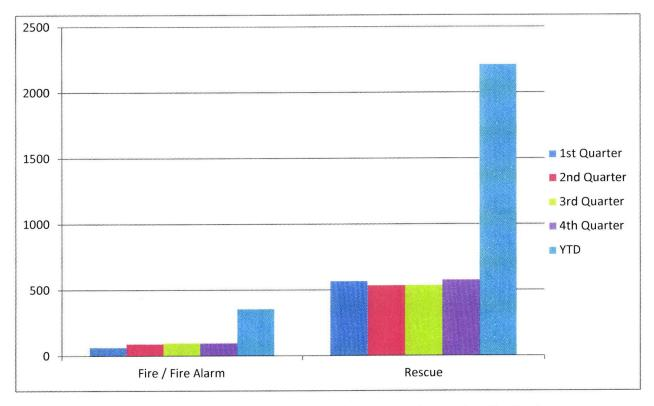
Traffic Summary

		0.10	0.10		To all the
	1st Quarter	2nd Quarter	3rd Quarter	4th Quarter	YTD
Traffic Stops Oshtemo Deputies	722	649	654	585	2610
Traffic Stops General County	554	617	719	616	2506
KCSO Citations issued	631	608	732	660	2631
OWI	13	19	12	13	57
DWLS	41	53	43	41	178
Reckless Driving	7	5	10	14	36
All Other	270	281	275	336	1162
				Total	9180



Fire and Rescue

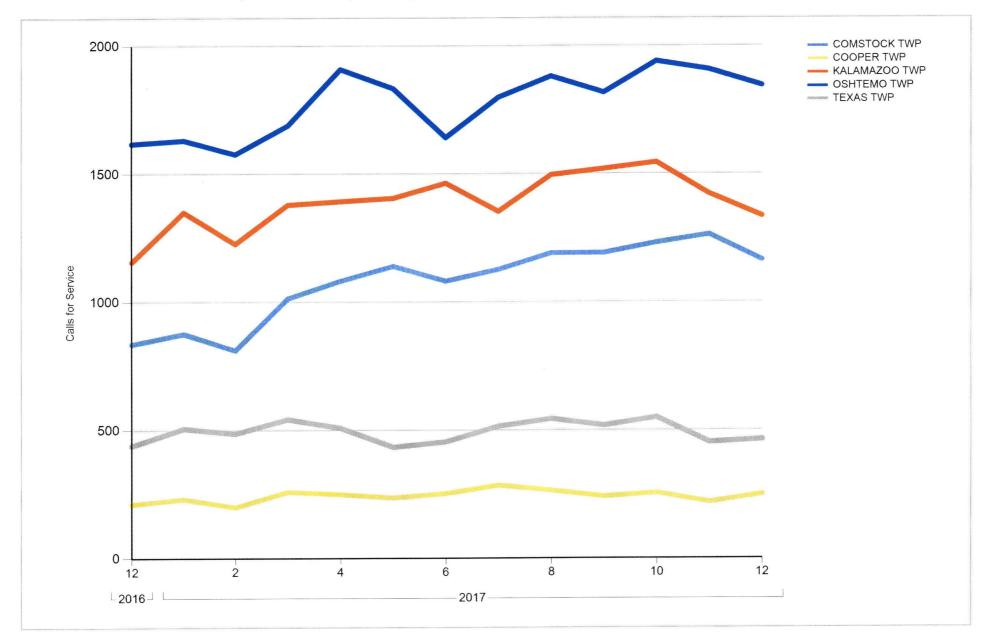
	1st Quarter	2nd Quarter	3rd Quarter	4th Quarter	YTD
Fire / Fire Alarm	67	92	101	99	359
Rescue	569	534	536	577	2216
				Total	2575



Note 1: Fire response is primary on Fire and Rescue calls: Police response is secondary if utilized.

Note 2: Please refer to the Oshtemo Fire Department reports for total fire calls and response which include all fire responses to personal injury and property damage accidents.

Calls for Service by Municipality



KCSO Township UCR Report

Data covering OSHTEMO TWP from 12/1/2017 to 12/31/2017

UCR Category	UCR Code	Statute	Description	2017	Total
Part 1a - Violent Crime	Total			8	8
Part 1b - Property Crime	Total			56	56
Part 2 Crime	Total			79	79
Total				143	143

KCSO Township UCR Report

Data covering OSHTEMO TWP from 1/1/2010 to 12/31/2017

UCR Category	UCR Code	Statute	Description	2010	2011	2012	2013	2014	2015	2016	2017
Part 1a - Violent Crime	Total			65	38	62	69	79	96	103	104
Part 1b - Property Crime	Total			709	414	777	667	830	913	907	894
Part 2 Crime	Total			830	453	723	726	794	859	979	1115
Total				1604	905	1562	1462	1703	1868	1989	2113

KCSO Township UCR Report

Data covering OSHTEMO TWP from 12/1/2017 to 12/31/2017

UCR Category	UCR Code	Statute	Description	2017 Total
Part 1a - Violent Crime	11A	11001	CSC 1ST DEGPENETR. PEN/VAG	1
		Total		1 1
	120	12000	ROBBERY-BANKING TYPE INSTITUTION	1
			ROBBERY-BUSINESS STRONG ARM	1
		Total		2 2
	13A	13002	ASSAULT-FELONY FAMILY OTHER WEAPON	2
			ASSAULT-FELONY NON FAMILY GUN	1
			ASSAULT-FELONY NON FAMILY OTHER WEAPON	2
		Total		5 5
	Total			8 8
Part 1b - Property Crime	220	22001	BURGLARY-FORCED ENTRY NON RESIDENCE	2
			BURGLARY-FORCED ENTRY RESIDENC	5
		22002	BURGLARY-NO FORCED ENTRY RESIDENCE	2
		Total		9 9
	23C	30002	RETAIL FRAUD THEFT 2ND DEGREE	1
			RETAIL FRAUD THEFT 3RD DEGREE	19
			RETAIL FRAUD THEFT-1ST DEGREE	3
		Total		23 23

Part 1b - Property Crime	23D	23003	LARC.FR BUILD.(INC LIBRARY,PUB.OFFICE)	1	
	4	Total		1	1
	23F	23005	LARCENY OF PERSON PROPER FROM MOTOR VEH.	5	
		Total	3 张内阁创作、"你",是是一个话题。	5	5
	23H	23007	LARC.FROM YARDS (GROUNDS AROUND.BUILD.)	1	
			LARCENY (OTHER)	7	
			LARCENY FROM MAILS	2	
		Total		10	10
	240	24001	MOTOR VEHICLE STOLEN OTHER	2	
			MOTOR VEHICLE THEFT	4	
			MOTOR VEH-POSSESS STOLEN VEH	1	
			MOTOR VEH-UNAUTH. USE (INC. JOYRIDING)	1	
		Total		8	8
	Total		Commence of the state of the st	56	56
Part 2 Crime	13B	13001	ASSAULT & BATTERY -SIMPLE ASSAULT (DOMESTIC ASSAULT)	21	
			ASSAULT AND BATTERY - NONAGGRAVATED ASSAULT	5	
		Total		26	26
	13C	13003	INTIMIDATE PHONE FOR HARRASS- THREATS	1	
			INTIMIDATION-STALKING MISDEMEANOR	1	
		Total		2	2
	250	25000	FORGERY-COUNTERFEITING	1	

Part 2 Crime	250	25000	FORGERY-PASS COUNTERFEITED ANYOBJECT	2
		Total		3 3
	26A	26001	FRAUD (OTHER)	3
			FRAUD-OBTAIN MONEY UND/FALSE PRETENSES	1
		Total	一种多类公司 5 多	4 4
	26B	26002	FRAUD-ILLEGAL USE CREDIT CARD	2
		Total		2 2
	26F	26007	FRAUD - IDENTITY THEFT	1
		Total		1 1
	270	27000	EMBEZZLE-BUSINESS PROPERTY	1
		Total		1 1
	280	28000	STOLEN PROPERTY-RECEIVING	1 .
		Total		1 1
	290	29000	DAMAGE BUSINESS PROPERTY	1
			DAMAGE PRIVATE PROPERTY	7
		Total		8 8
	90A	26006	FRAUD-NO ACCOUNT CHECK	1
			FRAUD-UTTER & PUBLISH CHECK	1
		Total		2 2
	90C	53002	PUBLIC PEACE-HARRASSING COMMUNICATIONS	1
		Total		1 1
	90D	54002	OUIL-OPERATING UNDER INFL OF ALCOHOL	3

Part 2 Crime	90D	Total		3	3
	901	70000	RUNAWAY	4	
		Total		4	4
	90Z	48000	FLEEING & ELUDING	1	
			OBSTRUCT-RESISTING OFFICER	1	
		50000	OBSTRUCT-CONDITIONAL RELEASE VIOLATION	1	
		54001	HIT AND RUN-FAILED TO REPORT	2	
			HIT AND RUN-FAILED TO STOP AND ID	2	
		57002	PRIVACY-INVADE PRIVACY	1	
	18 19 19 19 19 19 19 19 19 19 19 19 19 19	73000	MISCELLANEOUS CRIMINAL OFFENSE (DWLS)	10	
			MISCELLANEOUS CRIMINAL OFFENSE (NO OPS)	3	
		Total		21	21
	Total			79	7 9
Total				143	143

Kalamazoo County Townships Calls for Service 2010 - 2017

Year	Alamo Twp	Brady Twp	Charleston Twp	Climax Twp	Comstock Twp	Cooper Twp	Oshtemo Twp	Pavillion Twp	Prarie Ronde Twp	Richland Twp	Ross Twp	Schoolcraft Twp	Texas Twp	Wakeshma Twp	Total
2010	1287	998	984	271	8929	2423	12085	1755	876	2422	2342	2421	3157	249	40199
2011	1096	918	1033	285	8134	2165	12105	1830	819	2445	2783	2609	3429	285	39936
2012	1086	822	973	236	7991	2171	12347	1697	520	2382	1949	1651	3028	324	37177
2013	1260	825	1113	248	8092	2195	12179	1658	563	2575	2210	1848	3400	330	38496
2014	1192	988	1121	293	8688	2474	13963	1753	367	3799	2385	3189	4436	294	44942
2015	1331	693	1315	240	9224	2467	16159	1886	419	3101	2316	1670	4739	327	45887
2016	1514	776	1262	295	9723	2619	16627	2247	524	3362	2814	1946	5081	353	49143
2017	2006	867	1511	419	13181	2938	21485	2470	569	3634	2983	2727	5967	357	61114
Total	10772	6887	9312	2287	73962	19452	116950	15296	4657	23720	19782	18061	33237	2519	356894
% of 2017	20/	10/	20/	10/	770/	F9/	350/	407	407	50/				406	
CFS	3%	1%	2%	1%	22%	5%	35%	4%	1%	6%	5%	5%	10%	1%	100%

Westside Townships

Alamo Cooper Oshtemo Texas

Prarie Ronde Schoolcraft

2017 Total CFS: 35692 59% of CFS

East Side Townships

Richland Ross Comstock Pavillion Brady Charleston Climax Wakeshma

2017 Total CFS: 25422 41% of CFS

Oshtemo Police Adjusted CFS 2010 - 2017

	2010	2011	2012	2013	2014	2015	2016	2017	Total
Calls for Service	12085	12105	12347	12179	13963	16159	16627	21485	116950
Directed Patrol	7	63	75	188	192	419	725	2145	3814
Public Relations	47	29	15	16	23	207	272	920	1529
Traffic Stops	2977	3055	3319	2806	3335	4226	3783	5482	28983
Fire & Rescue	1848	1834	1874	1903	2062	2258	2260	2432	16471
Proactive CFS	4879	4981	5283	4913	5612	7110	7040	10979	50797
Adjusted CFS	7206	7124	7064	7266	8351	9049	9587	10506	66153
		-1%	-1%	3%	13%	8%	6%	9%	
	2010	2011	2012	2013	2014	2015	2016	2017	Total
Retail Frauds	317	292 -8%	372 22 %	357 -4%	464 13%	548 15 %	506 -8%	489 - 3 %	3345

^{*} All Data is taken from KCSO CAD system